

Hand Rolled Screens Measuring and Mounting Guide

Standard Sizes

Our standard sizes are measured to the outside edge of screens.

Tools You Will Need

- Level
- Tape Measure
- Pencil

Measuring (this is important)

- Please ensure measurements are in **millimetres**(mm), and are at an accuracy to the nearest mm
- All measurements are to be recorded from the inside looking out
- Important: The accuracy of your measurements is essential, we do not hold any responsibility for measurements supplied incorrectly, we suggest you measure, then check twice before submitting an order

	Mount type	Width Top (mm)	Width Bottom (mm)	Left Height (mm)	Right Height (mm)	Width on Angle (Angled Roofs Only)	Checked Measurements
Screen 1							
Screen 2							
Screen 3							
Screen 4							
Screen 5							
Screen 6							
Screen 7							




Inside Mount




Guide Description: Track is mounted to the underside of support beam and screen fit inside the frames



Face Mount



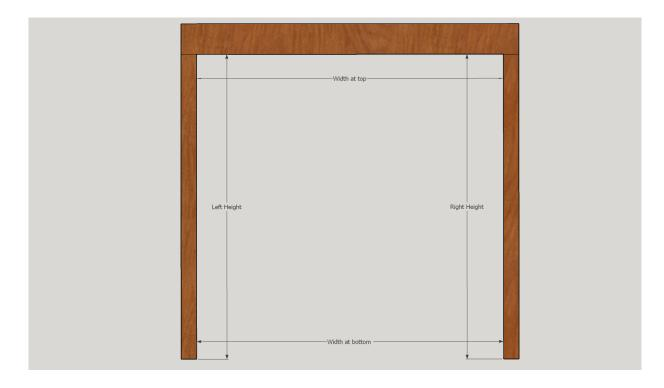
Guide Description: Track is mounted on the face of support beam





Measuring Guide for Rectangle applications

- Measure the width at the top
- Measure width the Bottom
- Measure the left-hand height
- Measure the right-hand height
- Complete the measuring guide





Measuring Guide for Angled Roof applications

- Measure the width at the top
- Measure width the Bottom
- Measure the length of the angled support
- Measure the left-hand height
- Measure the right-hand height
- Complete the measuring guide



